

# **DRAW WIRE SENSOR**

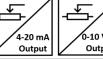
"Small size, High strength stainless steel wire"

**AWP 110** 



#### **GENERAL FEATURES**

- Different stroke (measuring) lengths from 200 mm to 1250 mm
- ±0.25% FS linearity
- Potentiometric, 0-10 VDC or 4-20 mA analog output options
- 0.5 mm or 1 mm stainless steel wire
- Small structure
- IP65 protection class
- Compact design
- Easy installation
- 2 m/s maximum speed
- Shock/Vibration resistant
- Aluminum anodized body







AWP 110 series draw wire sensors; consists of a rotary potentiometer which is controled by stainless steel wire. They make measurement by pulling and rewinding stainless steel wire. Different stroke lengths from 200 mm to 1250 mm are available. They converts linear motion to potentiometric output.

The "A" series, works with 24VDC supply and gives of 4-20 mA analog output with the help of the converter card.

The "V" series, works with 24VDC supply and gives of 0-10 VDC analog output with the help of the converter card. Optionally, different non-standard measuring lengths, cable length or socket model can be requested.

TECHNICAL SPECIFICATIONS				
*Stroke (measuring) Length	Different measuring lengths from	Required Force	5 N	
, , , , , , , , , , , , , , , , , , ,	200 mm to 1250 mm	*Resistance	5 KΩ (standard), 10 KΩ	
*Connection Cable Length	3m (standard), 5m, 10m	Measuring Type	Potentiometric	
*Supply Voltage	'A' ve 'V' models: 24 VDC	Materials	Housing: Aluminum/steel /ABS plastic	
	Potentiometric output model: 42V max.		Measuring Wire: Stainless steel (0.5 mm or 1 mm)	
*Output Signals Potentiome  O-10 VDC  4-20 mA	Potentiometric 0-10 VDC	IP Protection Class		
	4-20 mA	<b>Operating Temperature</b>	-25°C +85°C	
Linearity	±0.25% FS	Relative Humudity	%95	
Maximum Speed	2 m/s	Weight	≈550 gr	

Note: The technical specifications indicated by (\*) vary according to the selected model. The detailed code table is shown on page 3.

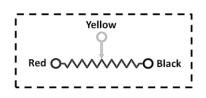
#### **ELECTRICAL CONNECTION**

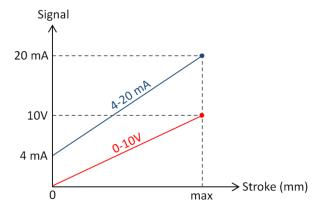
Never make or undo electrical connections to the sensor when voltage is applied, otherwise this may result in damage to devices.

SIGNAL	CABLE COLOR	M12 5 PIN MALE SOCKET
Earth	Silver (mesh)	Pin 1
+V	Red	Pin 2
0V	Black	Pin 3
Output Signal*	Yellow	Pin 4
-	-	Pin 5

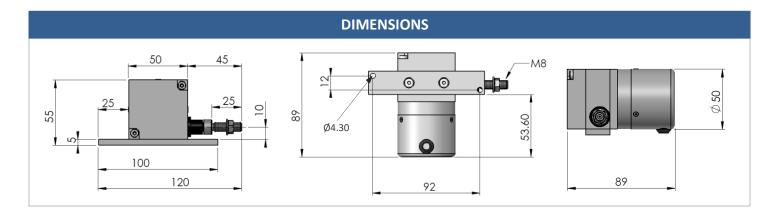
<sup>\*</sup> Output Signal may be potentiometric, 0-10 VDC or 4-20 mA depending on the model (See Product code table).





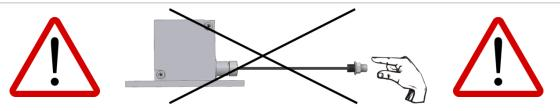


DS-AWP.002 Rev No:0 1




### **MOUNTING AND WARNINGS**

1. Never release the wire after pulling. Otherwise, the coil spring will be damaged.




2. Mount the sensor according to the mounting directions shown below.



3. If there is a trickle of water (like a rain), the wire outlet must not be a drip of water upstream. If needed please use guide rollers.



4. The wire should not be pulled in angular. If needed, please use guide rollers.



Important Note(!): Failure to comply with these recommendations, the malfunctions that may occur will not be under the warranty.

DS-AWP.002 Rev No:0

### **SAMPLE APPLICATION FIELDS**

- Elevators
- Press machines
- Crane systems
- Wood processing machines
- Marble processing machines
- Storage positioning
- Dam protections
- Sluice gate control
- Air compressors

- Glass processing machines
- Lifting platforms
- Applications in medical technologies (operating table etc.)
- Forklifts
- Screw machines
- Paper machines
- Sewing machines
- Hydraulic machines

- Sheet metal machines
- Printing machines
- Horizontal control equipments
- Construction machines
- Industrial robots
- Injection machines
- X-Y axis displacement
- Liquid level measurements and position control













#### PRODUCT CODE **Output Signals** Resistance (2) No Code: Potentiometric Model **5K:** 5 KΩ (standard) : 0-10 VDC **10K**: 10 ΚΩ : 4-20 mA **AWP 110 AWP 110** XXX XXX Х X Stroke Length (1) Electrical Connection (3) Different measuring lengths **3M** : 3 m cable from 200 mm to 1250 mm **5M** : 5 m cable 10M: 10 m cable \$13 : M12 5 pin male socket For other (special production) stroke lengths, please contact us. For other resistance options, please contact us. (3) Product can be requested with cable or socket. Please contact us for other cable length and socket model requests. Sample Code 1: AWP-110-300-5K-S13-A AWP 110 series, 300 mm stroke, 5K resistance, 1 pcs M12 5 pin male socket, current output Sample Code 2: AWP-110-300-5K-3M-V AWP 110 series, 300 mm stroke, 5K resistance, 3 meters cable output, volt output

## فروشگاه کانون ابزار

تلفن : 021 66 39 39 00 تلفن : 0912 147 3023 موبايل

www.ali5.ir

Atek Sensor Technology A.S.

Tel: +90 216 399 44 04





Fax: +90 216 399 44 02





DS-AWP.002 Rev No:0

3